

T Create TABLES



The choice is yours...

kravetfurniture





SILHOUETTES

4

STYLES

3

DECORATIVE DETAILS

4

Make every piece your own with ICreate Tables. Select your silhouette with a choice of side, cocktail, console or dining table. Then select your finish and add optional decorative details to create a truly unique and timeless table.

...........



FINISHES

SILHOUETTES

Choose from 4 silhouette options including side, cocktail, console and dining tables.

SIDE TABLES



- Customized dimensions of width & depth set within 3 designated price groups.
- Use the sum of dimensions for any size combinations that fall between price groups.
- Minimum width or depth dimension of 16" and maximum of 43".
- Standard height of 26".
- · Custom inquiries invited.

COCKTAIL TABLES



- · Customized dimensions of width & depth set within 4 designated price groups.
- Use the sum of dimensions for any size combinations that fall between price groups.
- Minimum width dimension of 16" and maximum of 60". Minimum depth dimension of 16" and maximum of 52".
- Standard height of 19".
- Custom inquiries invited.

CONSOLE TABLES



- · Customized width dimensions set within 3 designated price groups. Minimum of 35" and maximum of 72".
- Depth range for all 3 price groups; minimum of 16" and maximum of 52".
- Standard height of 34".
- Custom inquiries invited.

DINING TABLES



- Customized width dimensions set within 3 designated price groups. Minimum of 44" and maximum of 72".
- Depth range for all 3 price groups; minimum of 35" and maximum of 52".
- · Standard height of 30" with an arm chair clearance of 25".
- · Custom inquiries invited.

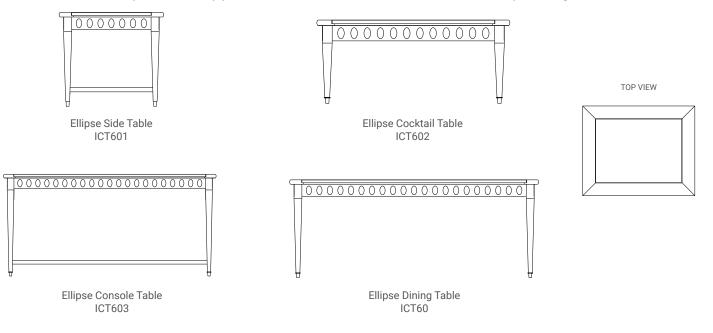
*Please check individual tearsheets for limitations and exceptions on dimensions for the Ellipse design.

STYLES

Choose from 3 exclusive styles: Ellipse, Hunt and Swell.

ELLIPSE TABLES

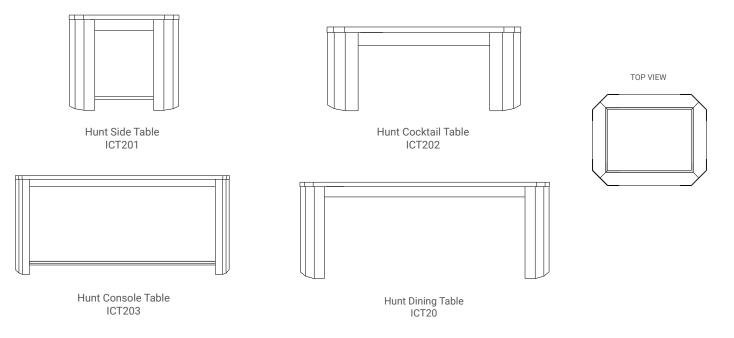
Maple frame with cathedral walnut veneer top insert. Cut out ellipse designed apron and tapered legs accented with a square ferrule cap provide a fresh take on traditional. Sizes based on 3" apron design.



Options: brass or nickel ferrules (no charge), gold or silver striping, contrast finish, bottom shelf (shelf not available on dining table)

HUNT TABLES

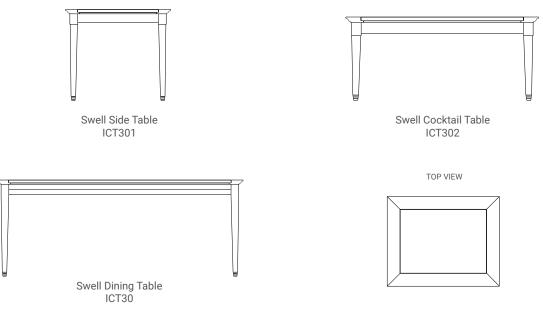
Ash frame with quarter cut ash veneer top insert. Canted legs and clipped corners provide a strong, contemporary feel.



Options: gold or silver striping, contrast finish, bottom shelf (shelf not available on dining table)

SWELL TABLES

Maple frame with cathedral walnut veneer top insert. Legs taper from square to round shape and are accented with a round ferrule cap at base. Such classic elements create a universal style.



Options: brass or nickel ferrules (no charge), gold or silver striping, contrast finish *Bottom shelf not available

DECORATIVE DETAILS

Choose from an array of decorative details to personalize your table. Add a shelf for enhanced functionality. Check individual styles for applicable treatments.



Swell Ferrule Brass or Nickel



Ellipse Ferrule Brass or Nickel

STRIPING



Gold or Silver Paint





CONTRAST FINISH





Choose from a curated selection of 12 finishes that are unique to our ICreate Tables program to complete your look.

CLASSIC STAINS







The choice...

SILHOUETTE STYLE DECORATIVE DETAIL FINISH

... is yours.



ONE FAMILY. ONE PASSION. ONE RESOURCE. FABRIC | FURNITURE | TRIM | CARPET | WALLCOVERING | CURATEDKRAVET



kravetfurniture[®]

US 800 648 5728 ext. 2484 Fax 516 293 2054 Canada 800 535 3258 furniture@kravet.com kravet.com