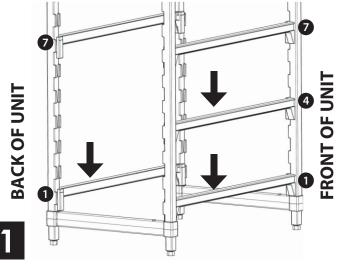
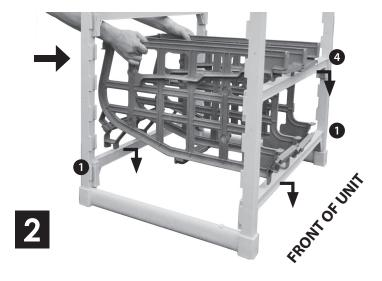
Single Tier Installation on Shelving Unit

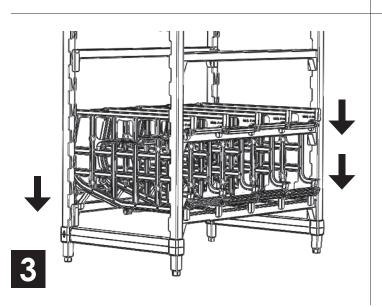
(1 Rack or Multiple Racks)


NOTE: If existing unit is against wall, install can racks from front.





• = Traverse installation position on dovetails





Bracket











Camshelving® Ultimate #10 Can Rack

Single Rack and Add-On Rack Assembly







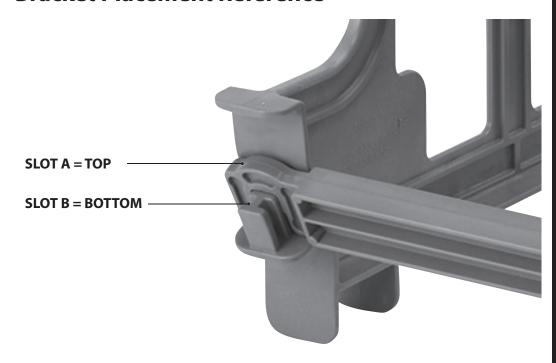
Scan for Assembly Video



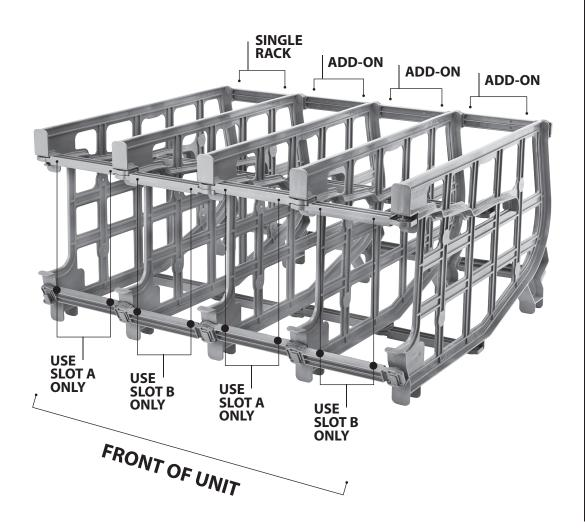
www.cambro.com

Telephone 714 848 1555 Toll Free 800 854 7631 Customer Service 800 833 3003

Bracket Placement Reference



Single Rack + Add-On Racks

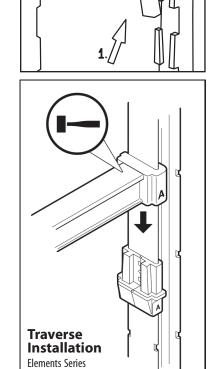


Single Rack Assembly






3




Traverse Installation





Add-On Rack Assembly



- 5 Repeat #2.
 Start with center brackets.
- 6 Repeat #3.

