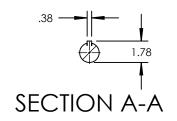
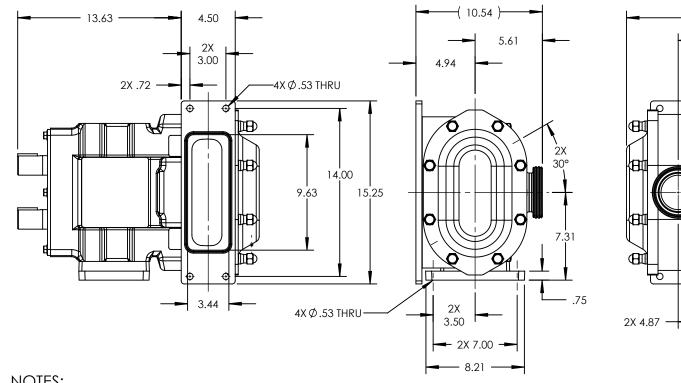
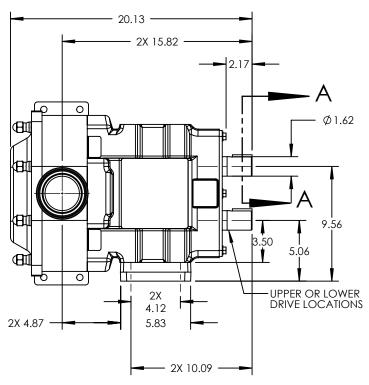
PUMP MODEL	TRA20-1340				
ORIENTATION	HORIZONTAL				
COVER	Standard				
INLET	RECTANGULAR FLANGE				
DISCHARGE	3.0" DIN 11851				
SPECIALS	NONE				







NOTES:

1. THIS IS NOT A CERTIFIED DRAWING. USE FOR GENERAL INSTALLATION ONLY.

STATE	Released	08/25/2015	DIMENSIONS ARE IN INCHES	A Unit of IDEA Corporation Cedar Falls, IA 50613 U.S.A.	THIS DRAWING IS THE PROPERTY OF WRIGHTFLOW TECHNOLOGIES AND IS PROPRIETARY IN GENERAL AND DETAIL IT		DWG. NO.	SHEET 1 OF 2	REV. B.O
DRAWN	jgerbig	8/25/2015	PROJECT:	TECHNOLOGIES	SHALL NOT BE COPIED OR ITS CONTENTS REVEALED TO OUTSIDE PARTIES WITHOUT	3D	TP A 20 1	340-003	00/05/0015
CHECKED	JAG	08/25/2015	WAS:	TIECHNOLOGIES	THE WRITTEN CONSENT OF WRIGHTFLOW TECHNOLOGIES		TRAZU-1340-003	08/25/2015	

