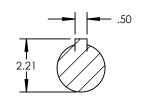
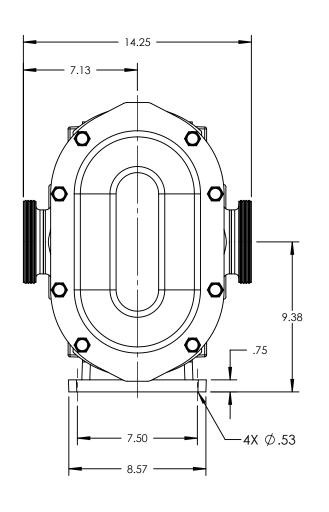
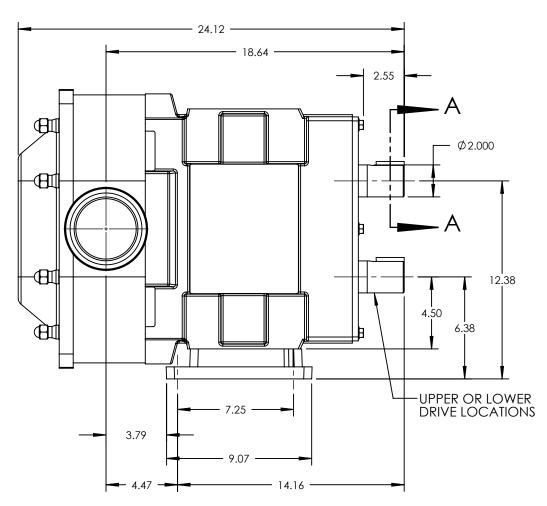
PUMP MODEL	TRA20-2200				
ORIENTATION	HORIZONTAL				
COVER TYPE	STANDARD				
INLET	4.0" SMS				
DISCHARGE	4.0" SMS				
SPECIALS	NONE				



SECTION A-A SCALE 1:4





## NOTES:

1. THIS IS NOT A CERTIFIED DRAWING. USE FOR GENERAL INSTALLATION ONLY.

STATE	Released	10/17/2013	DIMENSIONS ARE IN INCHES	A Unit of IDEX Corporation Cedar Falls, IA 50613 U.S.A.	THIS DRAWING IS THE PROPERTY OF WRIGHTFLOW TECHNOLOGIES AND IS PROPRIETARY IN GENERAL AND DETAIL. IT		DWG. NO.	SHEET 1 OF 2	REV. A.0
DRAWN	cmihm	1/8/2013	PROJECT:	TECHNOLOGIES	SHALL NOT BE COPIED OR ITS CONTENTS REVEALED TO OUTSIDE PARTIES WITHOUT	3D	TRA20-2200	012	10/17/0010
CHECKED	CJW	10/17/2013	WAS:	TECHNOLOGIES	THE WRITTEN CONSENT OF WRIGHTFLOW TECHNOLOGIES		TRA20-2200-012	10/17/2013	

