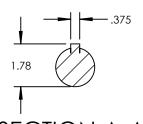
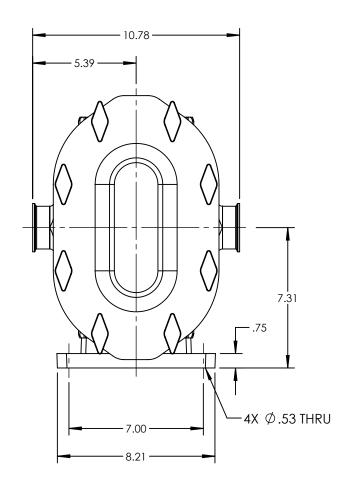
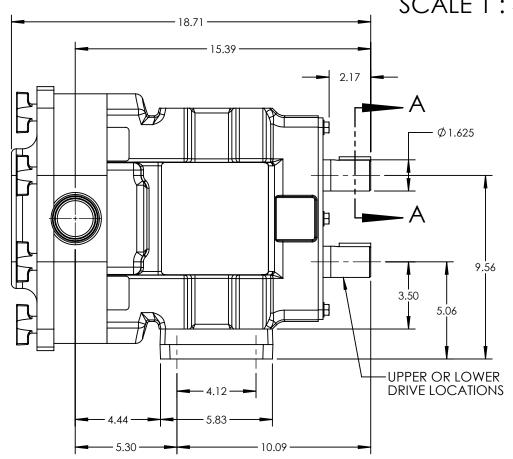
PUMP MODEL	TRA10-0450				
ORIENTATION	HORIZONTAL				
COVER	STANDARD				
INLET	2.0" TRI-CLAMP				
DISCHARGE	2.0" TRI-CLAMP				
SPECIALS	NONE				



SECTION A-A

SCALE 1:4





NOTES:

THIS IS NOT A CERTIFIED DRAWING. USE FOR GENERAL INSTALLATION ONLY.

STATE	Released	04/20/2022	DIMENSIONS ARE IN INCHES	IKING VIKIN	ING PUMP, INC.	THIS DRAWING IS THE PROPERTY OF VIKING PUMP, INC. AND IS PROPRIETARY IN GENERAL AND DETAIL IT SHALL NOT BE	~	DWG. NO.	SHEET 1 OF 1	REV. C.1
DRAWN	cmihm	7/29/2013			it of IDEX Corporation or Falls, IA 50613 U.S.A.	IN GENERAL AND DETAIL. IT SHALL NOT BE COPIED OR ITS CONTENTS REVEALED TO OUTSIDE PARTIES WITHOUT THE WRITTEN	3D	TRA 10-0450	$\cap \cap 1$	0.4.00.40000
CHECKED	CJM	04/20/2022	WAS:	PUMP® Cedar	IGPUMP.COM	CONSENT OF VIKING PUMP, INC.		1NA10-0430	-001	04/20/2022