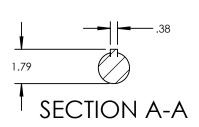
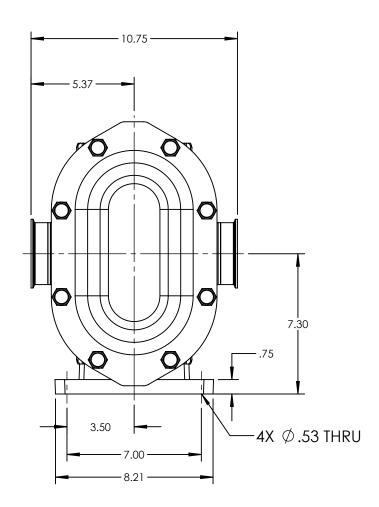
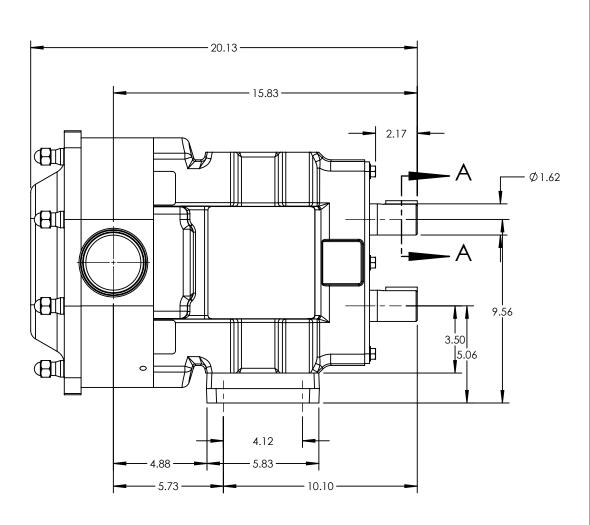
PUMP MODEL	TRA20-1300		
ORIENTATION	HORIZONTAL		
COVER TYPE	STANDARD		
INLET	3.0" TRI-CLAMP		
DISCHARGE	3.0" TRI-CLAMP		
SPECIALS	NONE		







NOTES:

1. THIS IS NOT A CERTIFIED DRAWING. USE FOR GENERAL INSTALLATION ONLY.

STATE	Released	05/19/2022	DIMENSIONS ARE IN INCHES
DRAWN	cneff	9/30/2013	PROJECT:
CHECKED	CJM	05/19/2022	WAS:



THIS DRAWING IS THE PROPERTY OF VIKING PUMP, INC. AND IS PROPRIETARY IN GENERAL AND DETAIL. IT SHALL NOT BE COPIED OR ITS CONTENTS REVEALED TO OUTSIDE PARTIES WITHOUT THE WRITTEN CONSENT OF VIKING PUMP, INC.

DWG. NO.

SHEET 1 OF 1 REV. C.1 TRA20-1300-001

05/19/2022